Module II. Technical

Photo-video concept course

Topic 3. Edition

Activity T3.L4.1. Present and explain the work done



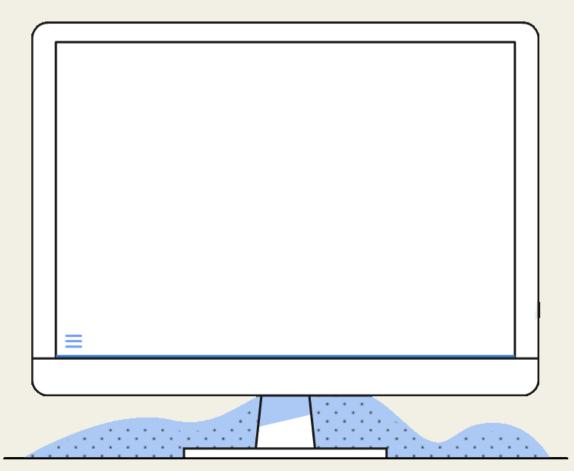
Co-funded by the Erasmus+ Programme of the European Union






Workshop

Present and Explain










Contest on the O-City content dissemination platform

STUDENTS WILL SHOW THEIR AUDIOVISUAL PROJECT, PREVIOUSLY UPLOADED ON THE O-CITY PLATFORM, TO PRESENT THEIR EXPERIENCE.

O-CITY IS A VIRTUAL WORLD WHERE CULTURAL AND NATURAL HERITAGE OF THE CITIES ARE REPRESENTED BY MULTIMEDIA ELEMENTS.

Incorporate the audiovisual project as multimedia content within the O-City project and present the audiovisual project explaining the experience to the rest of the classmates.








URN

THIS ACTIVITY IS STRONGLY RECOMMENDED TO MOTIVATE THE STUDENTS AND TO SEE THE WORK DONE BY EVERYBODY IN THE CLASSROOM.

ALL AUDIOVISUALS ARE EVALUATED BY THE STUDENTS AND THERE IS A FINAL "WINNER" (GAMIFICATION)

AS THE PLATFORM CONCEPT IS BASED ON COOPERATION, EVERYONE WILL BE ABLE TO PROVIDE THEIR OWN CONTRIBUTIONS, OBTAINING THE SATISFACTION OF SHARING THEIR KNOWLEDGE AND EXPERIENCES.



Activity


In this activity, students will prepare a public presentation of the audiovisual developed in the classroom. Student should also explain the process of its generation. After the exhibition, the students will vote to choose the best multimedia. This activity represents a didactic methodology in contest format so that the groups that have made audiovisual multimedia content can present it and share their experience.





Enter here and find out what O-City can do for you!







Creativity + Innovation & Technology





